

## AFFORDABLE, RELIABLE AND HIGH-EFFICIENT.









PRODUCT BROCHURE

# HEAT MANAGEMENT FOR THE ENTIRE HOME

#### FOR ALL OUTPUT SYSTEMS

Applicable for radiator, underfloor and wall heating, or a combination of any systems.



#### DOMESTIC HOT WATER

The system provides domestic hot water management for all purposes in the home, (bathroom, kitchen and others) trough separated DHW tank, direct coil or module on buffer.



#### **HEATING MANAGEMENT**

You can operate up to three independent circuits with thermostat, connect an outdoor temp sensor and also use an external heat controller.





The new controller allows to connect a buffer tank, also with DHW and automatic summer/winter recognition.



#### **BOILER POSITIONING CLOSE** TO THE REAR AND SIDEWALL

With the new option to position the boiler against the rear and side walls, less space is needed for installation and more space is saved in the boiler room.



## OUTSIDE TEMPERTURE REGULATED

With our weather dependent power control, you get an automatic boiler adjustment according to outside temperature conditions. That saves energy and gives you a more comfortable indoor climate.



#### **SOLAR SYSTEM**

Combinable with photovoltaic or thermal solar systems to load extra energy available from the sun direct to a buffer for DHW and heating. So you can save pellets and avoid boiler starts off season.



#### RENEWABLE ENERGY

Wood pellets are clean, cheap and come from an endless source. Our combustion reduces emission to a minimum level and fulfills strictest standards.



#### HOPPER INCLUDED

You enjoy more autonomy with the big hopper, 165 kg for 16/20kW and 185 kg for 25/32kW



#### **EASY HANDLING**

The system works fully automatically. Just fill up the hopper once a week and remove the ash once a month without any adjustment. Cleaning of the boiler just once a year.



## **EASYPELL 16 - 32 KW**



## THE FOCUS ON THE ESSENTIAL BRINGS YOU REMARKABLE BENEFITS

## SAFE AND LARGE CAPACITY PELLETS HOPPER

Airtight hopper with opening sensor to avoid malfunction, and high autonomy for more confort.

16/20 165kg 25/32 185kg

### COMPACT CONTROL PANEL

simply to use and program

## INTEGRATED RETURN TEMPERATURE ELEVATION

Avoid boiler condensing and damage without any extra external connection

#### CERTFIED BURN BACK PROTECTION VALVE compleatly safe with double gas-tight seal



#### **ECONOMICAL**

Thanks to our special boiler design together with our constant sensor monitorina. we can optimize the fuel consumtion and efficiency circumstances, under any automatically without manual adjustments.





#### **QUALITY**

Easypell boilers are designed and built in Austria under the ÖkoFEN standard.

Over 100.000 active working units with this system worldwide, makes you expect a reliable and trouble free operation for years.



#### SAFETY

Back burn safety valve, integrated return flow heating, soft start and controlled wood gas burning temperature are arguments for a safe and long last operation without intervention.

#### ON TOP PUMP MOUNTING

Direct mounting for manifold, circulation unit, safety group and expanson vessel on the boiler top

#### **ISOLATION**

100 mm to avoid temperature loss

#### ROTATABLE CHIMNEY CONNECTOR

Space safeing connector for quick and easy chimney connection in all directions



#### AUTOMATIC HEAT EXCHANGER CLEANING SYSTEM

Higher efficiency for boiler with less pellet consumption and without intervention

#### AUTOMATIC FUEL DIAGNOSTIC SYSTEM

Due to flame temperature and flue draft sensor the system adapts automatically to optimize combustion and heat requirement.



#### RECIRCULATING OPEN BURNER SYSTEM

with round stainless steel secondary combustion unit where wood gas is burned completely at 800°C results in, low emissions, fast response and long life



#### UNDERFEED BURNER PLATE

Very stable primary burning and self cleaning system without moving parts, hot beam igniting with only 250W consumption



HIGH CAPACITY ASHTRAY Easy to empty



#### FLEXIBLE POWER RANGE

Due to our flexible power adjustment system and approved long term maximum power output you can use Easypell for almost all single family household heating requirements, domestic hot water and pool heating. But also for smaller industrial use, wherever thermal energy is required.



#### **LOW EMISSIONS**

With Easypell you demonstrate care about the environment.

We fulfill EN 303-5 Class 5 boiler standard same as Ecodesign ERP and almost all country standards for reducing pollution subsidy programs.



## LOW MAINTENANCE TECHNOLOGY

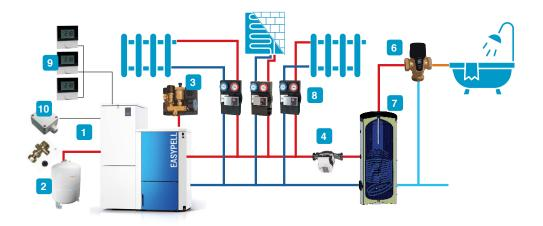
Due to the automatic cleaning unit and burner deashing, there is only one yearly cleaning maintenance necessary.

The large volume ashtray permits to store the ash and empty it only every 1-2 month.

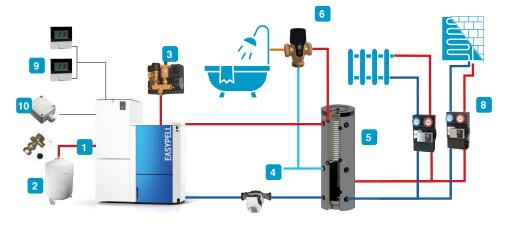


# HEAT MANAGEMENT FOR THE ENTIRE HOME

#### DIRECT HEATING FOR UP TO 3 INDEPENDENT CIRCUITS WITH OR WITHOUT DOMESTIC HOT WATER TANK



#### BUFFER TANK CONTROL WITH UP TO 2 HEATING CIRCUITS AND DHW FROM DIRECT COIL OR MODULE



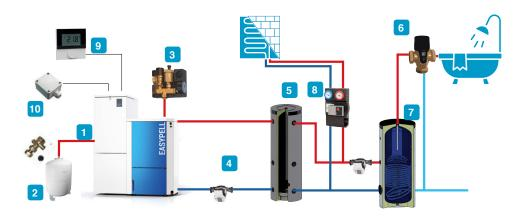
Easypell pellet

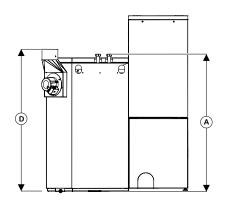
Expansion vessel 25-150 I

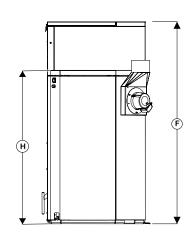
boiler 16/20/25/32 kW

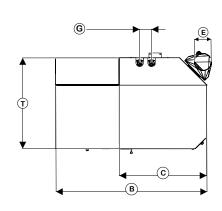
- Safety unit with or without connection set
- Buffer or domestic hot water tank loading pump
- Buffer or combined tank
- Fresh water saftey mixing valve
- 7 Domestic hot water tank 200 to 500l
- Pump group for direct, fixed temperature or mixer circuits, with PWM signal input. (with 2 or 3 way distributor, if required)
- Room thermostat
- 10 Outdoor temperature sensor

#### BUFFER TANK CONTROL FOR ONE HEATING CIRCUIT AND DOMESTIC HOT WATER TANK









Designation			Easypell 16	Easypell 20	Easypell 25	Easypell 32
Boiler - rated power		kW	16	20	25	32
Boiler - partial load		kW	5	6	8	10
Width - total	В	mm	1 145		1 145	
Width - boiler	С	mm	665		703	
Height - boiler	Н	mm	1 092		1 294	
Height - filler unit	F	mm	1 425		1 525	
Height - filling unit full open		mm	1 910		2 001	
Depth - boiler	Т	mm	720		770	
Min. door width for access		mm	680		730	
Flow / return connection Ø		inches	1′′		1′′	
Flow / return connection height	Α	mm	1 120		1 310	
Flow / return connection width	G	mm	90		90	
Flue pipe connecting height	D	mm	1 155		1 350	
Weight		kg	345		420	
Seasonal space heating energy efficiency in active mode		η <sub>son</sub>	83	83	85	84
Seasonal space heating energy efficiency		η <sub>s</sub>	80	80	81	81
Energy efficiency class			A+	A+	A+	A+
EEI Energy Efficiency Index			116	116	118	118
Water content		I	70 108			
Hopper capacity: full (with slide)		l/kg	254(232) / 165(150) 282(260) / 185(170)			
Flame chamber temperature		°C	700 - 900			
Draft requirement rated power/partial load		mbar	0,08/0,03			
Flue gas temperature rated power		°C	160			
Flue gas temperature partial load		°C	100			
Flue gas tube diameter (at the boiler)	Е	mm	130 150			
Flue diameter		as per chimney calculation				
Flue constitution		withstand humidity				
Electrical connection		230 VAC, 50 Hz, 10 A				
Noise level		dB 43,7 ± 3,2				



#### **Eco Engineering 2050 GmbH**

Gewerbepark 1
A-4133 Niederkappel, Austria
+43 7286 7450 800
office@easypell.com
www.easypell.com





Your EASYPELL Partner: